# Bacterial Cellulose: A Sustainable Source to Develop Value-Added Products – A Review

Alejandra Margarita Arévalo Gallegos,<sup>a</sup> Sonia Herrera Carrera,<sup>a</sup> Roberto Parra,<sup>a</sup> Tajalli Keshavarz,<sup>b</sup> and Hafiz M. N. Iqbal<sup>a,\*</sup>

In recent decades, worldwide economic and environmental issues have prompted research scientists to re-direct their interests to bio-based resources, which are sustainable in nature. In this context, microbial polysaccharides, such as bacterial cellulose (BC), also known as microbial cellulose (MC), are some of the upcoming and emergent resources and have potential application in various bio- and non-bio-based sectors of the modern world. Many researchers have already established novel BC/MC production methods, and many new studies have been published on labscale and large-scale production aspects of BC/MC to date. To further expand the novel use of this sustainable source, significant progress toward the development of BC/MC has appeared in recent years. Specifically, there have been many publications and/or research reports on the valorization of BC/MC in the food, paper, materials, biomedical, pharmaceutical, and cosmeceutical industries, among others. This review will address the novel application aspects of BC/MC today, with the aim of demonstrating the importance of this sustainable and novel source in the development of value-added products.

Keywords: Bacterial cellulose; Microbial cellulose; Food industry; Cosmetic industry; Green technology

Contact information: a: School of Engineering and Science, Tecnologico de Monterrey, Campus Monterrey, Ave. Eugenio Garza Sada 2501, Monterrey, N. L., CP 64849, Mexico; b: Applied Biotechnology Research Group, Department of Life Sciences, Faculty of Science and Technology, University of Westminster, London, UK; \*Corresponding author: hafiz.iqbal@my.westminster.ac.uk; hafiz.iqbal@itesm.mx

# INTRODUCTION

Cellulose is a most abundant, renewable, and widely used natural material. During the last few years, the development of cellulose-based products, with multi-functional characteristics, has gained considerable attention. There has also been interest in utilizing cellulose as a reinforcement material, to impart new or improve the existing mechanical characteristics of a product. Cellulose is a major constituent of plants. It is a homogenous, linear polymer of D-glucopyranose sugar units (Kumar *et al.* 2009; Sánchez 2009; Bertero *et al.* 2012; Iqbal *et al.* 2013) that are connected through  $\beta$  linkages. The average cellulose chain has a degree of polymerization of about 9,000 to 10,000 units. Cellulose possesses excellent mechanical properties, such as tensile and elastic modulus strength of approximately 16.9 GPa and 2 GPa, respectively. Approximately 65% or more of cellulose is highly oriented and crystalline and therefore is not accessible to water or other solvents. Cellulose is protected from degradation because of its close association to a sheath of matrix polymers, which include lignin and hemicellulose (Iqbal 2015).

The biotransformation from a petrochemical-based economy to a bio-based green economy necessitates a novel exploitation of natural materials that are transformable into

high-value-added products for bio- and non-bio sectors of the modern world. In this context, green biotechnology could provide a noteworthy solution to this problematic issue for both bio-based green economy development and a range of value-added products of interests. The present review article focuses on the potential of utilizing microbial-based BC/MC materials, as a sustainable source that aim at the generation of green, recyclable, and sustainable products. The sustainability concept is shown in Fig. 1 (Iqbal 2015). Following a brief introduction, a part of this review mainly focuses on the potential source and various characteristics of BC/MC. In the second part of this review, various industrial and biotechnological applications of BC/MC and/or BC/MC-based materials are discussed.

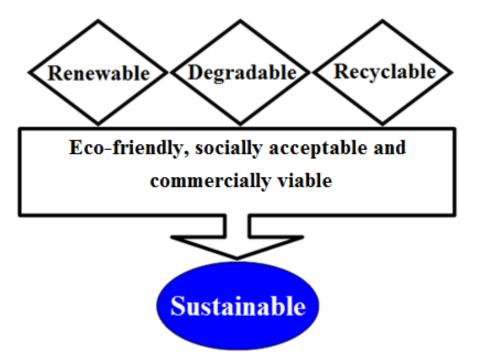
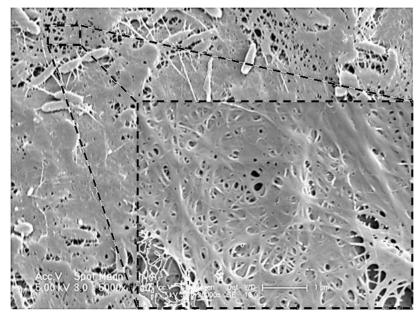


Fig. 1. Concept of "sustainability" (Iqbal 2015)

## **Bacterial Cellulose – Source and Characteristics**

Apart from plants, cellulose is biosynthesized by certain bacteria, *e.g.*, *Rhizobium* spp., *Agrobacterium* spp., *Acetobacter* spp., and *Alcaligenes* spp. (Vandamme *et al.* 1998; Iqbal 2015; Iqbal *et al.* 2015a). The resulting cellulose is termed either bacterial cellulose (BC) or microbial cellulose (MC). Figure 2 illustrates an overview of the BC network produced by bacteria. The *Acetobacter xylinum* strain is able to produce cellulose within a temperature range of 25 to 30 °C and a pH range of 4.5 to 7.5 (Son *et al.* 2001). Many substrates have been analyzed for their potential to work as a carbon source in the production of bacterial cellulose. These include the monosaccharide, D-glucose; the disaccharide, lactose; the polysaccharide, starch; the organic acid, gluconic acid; and the alcohol, ethylene glycol (Jonas and Farah 1998; Iqbal 2015). Bacterial cellulose is a straight chain polysaccharide, with the same chemical structure as cellulose that is derived from plants. However, bacterial cellulose has the advantage of being devoid of lignin, pectin, hemicellulose, and other biogenic products that are normally associated with plant cell wall structures (Jonas and Farah 1998; Iqbal *et al.* 2014). Because of its high purity and special physicochemical characteristics, bacterial cellulose has applications in a wide

range of sectors, including food, bio-medical (*e.g.*, wound care), and tissue engineering (*e.g.*, nanocomposites) (Svensson *et al.* 2005; Czaja *et al.* 2006; Shah *et al.* 2013; Silva *et al.* 2014; Iqbal *et al.* 2015; Iqbal *et al.* 2015b, c). Therefore, in light of the aforementioned characteristics, BC/MC may be a promising candidate for the development of value-added products.



**Fig. 2.** Scanning electron microscope image of a bacteria-generated bacterial cellulose network (lqbal 2015)

An important component to consider for both forms of cellulose, either plant-based or microbial-based, is their biocompatibility and biodegradability under natural conditions. Various forms of cellulose, including pure cellulose or chemically-modified cellulose, have been widely used in the modern era of research and development. For this reason, the development of bio-based products has been a subject of interest in material science from both ecological and environmental perspectives (Bajpai et al. 2013). Among the possible alternatives, the development of composites, utilizing cellulose as a reinforcement material, are under investigation in almost every industry. There are various methods of manufacturing bio-based products, depending on the processing techniques; *e.g.*, surface casting, ultrasonic-assisted casting, pultrusion, extrusion, injection molding, press molding, hand lay-up, filament winding, sheet molding compounding, and enzymatic grafting (Fowler et al. 2006; Iqbal et al. 2014, 2015a). Synthetic fibres, such as glass and carbon fibers, are brittle, and they are often broken into smaller fragments (Iqbal et al. 2013); meanwhile, cellulose is flexible and will not fracture during processing over sharp curvatures. This permits high-volume fraction filling during processing of cellulose with other polymers, which results in improved mechanical properties, compared to the abrasive synthetic polymers. All of the aforementioned features enable cellulose to maintain its desired characteristics for good performance. Moreover, cellulose offers the ability for surface modification, eco-friendly processing, non-toxic nature, easy handling, and no health risks, while most synthetic polymers pose significant health risks, such as skin irritation and respiratory disease (Yang et al. 2004; Iqbal et al. 2014). Cellulose and cellulose-based materials can be used for different applications, including food, paper and packaging, tissue engineering, pharmaceutical, cosmeceutical, electronics, dentistry, and medicine (Wang and Chen 2011; Mathew *et al.* 2012; Ul-Islam *et al.* 2012).

## Potential Applications of BC/MC

From an application standpoint, a wide spectrum of microbial strains is available for the production of BC/MC, and following careful characterization, it is possible to convert BC/MC into value-added products (Iqbal *et al.* 2014; Iqbal 2015). In this context, many research scientists have already focused on designing and engineering ideal BCbased products for targeted applications. The biomedical applications of BC and/or BCbased materials have already been reviewed and documented in the recent literature (Fu *et al.* 2013; Rajwade *et al.* 2015). Figure 3 illustrates various biomedical applications of BCbased materials. However, many other potential applications of BC/MC have not been comprehensively reviewed. Therefore, the current paper reviews the applications of BC/MC in the food, paper, composite, and cosmetic industries, specifically summarizing the present research on BCs for their traditional applications in current biotechnology.

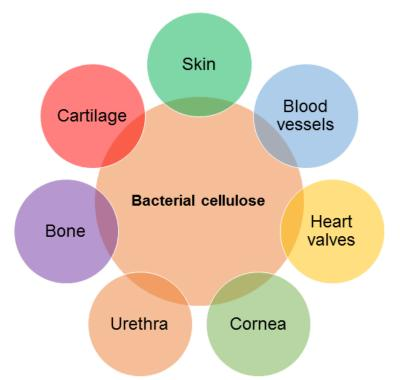


Fig. 3. Prospects for the various biomedical applications of BC and BC-based materials

# **Food Industry**

The high level of purity, change in color, change in flavor, and enormous potential to develop various shapes and textures, makes BC/MC a potential candidate for the food industry. When compared with traditional dietary fibers, BC/MCs offer a wider range of health benefits, which is why BC has been classified as "generally recognized as safe" (GRAS) (Badel *et al.* 2011). This classification was officially accepted/approved by the United States Food and Drug Administration in 1992 (Shi *et al.* 2014).

#### Nata de coco and Nata de pina

The most popular use of BC in food is the production of Nata, originating from the Philippines; Nata is a traditional sweet dessert in Southeast Asia. Nata is a fermentation product of the bacteria, *Acetobacter xylinum*. Referred to as Nata de coco and Nata de pina, their flavors are controlled by the coconut water-based and pineapple water-based culture mediums, respectively (Shi *et al.* 2014; Jozala *et al.* 2016).

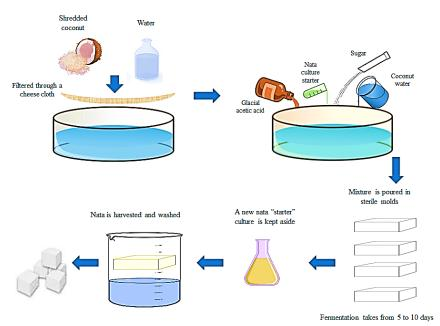


Fig. 4. Schematic representation of the Nata de coco production process

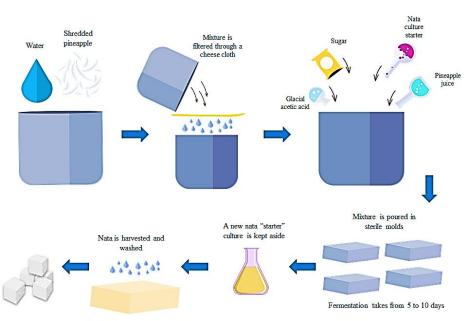


Fig. 5. Schematic representation of the Nata de pina production process

Figures 4 and 5 provide schematic representations of the production process for Nata de coco and Nata de pina, respectively. The usual way to produce Nata is a direct

inoculation of *Acetobacter xylinum* into the fermentation medium. Darmawan *et al.* (2015) used a cell immobilization technique to trap *A. xylinum* in beads, and then used the beads for the fermentation of Nata de coco, repeatedly. The researchers found that the cell viability was maintained, and the production of Nata was favorable (Nugroho and Aji 2015). Lin *et al.* (2011) added Nata (with and without an alkali treatment) to mahi-mahi surimi to study its water absorption capacity and overall characteristics. They found that the addition of 5% AT-Nata (alkali-treated) improved the gel strength of the product.

#### Kombucha tea

Kombucha is a beverage made from fermented tea. It is prepared by soaking tea leaves, usually black tea, in boiling water, and then adding copious amounts of sugar (sucrose). Then, a "mother" biofilm is placed in the mixture. The biofilm is referred to as a symbiotic culture of bacteria and yeasts (SCOBY). The SCOBY is left in the mixture, and fermentation occurs. After several days of incubation, the tea becomes carbonated with a sweet and sour flavor and alcohol is produced. During fermentation, acetic acid is released by several bacteria, and a byproduct of this process is cellulose (Iguchi *et al.* 2000).

#### **BC-based Nanocomposites, Silver Particles, and Self-Assembled Materials**

The commonly accepted definition of a composite is a material that consists of two or more distinct materials/polymers in order to obtain tailor-made characteristics or to improve or impart ideal properties (specific strength, thermal properties, surface properties, bio-compatibility, and bio-degradability) that the individual, homogeneous material fails to demonstrate on its own (Iqbal *et al.* 2015b; 2016). When composite materials comprise one or more phases, derived from a biological origin, they are described as bio-composites (Fowler *et al.* 2006; Auras *et al.* 2011). A broad definition of a bio-composite is a composite material made up of natural or bio-derived polymers, *e.g.*, BC/MC, PHA, and PLA (John and Thomas 2008; Iqbal *et al.* 2016). So far, a range of methodologies have been successfully adopted for the production of BC and/or BC-based composites (Iqbal 2015). Furthermore, potential applications of BC and/or BC-based composites are also provided in Table 1.

Over the last few decades, there has been a continuous interest in the development of stronger, stiffer, lighter-weight, and multi-functional engineering materials for a variety of industrial and biotechnological applications. To address the demand for better performance, extensive research has been devoted to bio-based biomaterials, including BC and different polymer-based, green composites (Iqbal 2015). Research is underway on the commercial development of green technologies. Green technologies often promote new materials with high performance at affordable costs. The principle of "going green" has diverted this search towards eco-friendly materials, *i.e.*, BC/MC. Industrial ecology, eco-efficiency, and green engineering are guiding the next generation of processes and products (Markarian 2008). Bio-based polymers are moving into mainstream applications and changing the dynamics of 21<sup>st</sup> century materials. Biopolymers, bio-based, and biodegradable resources are terms that are becoming more important in the sector of industrial plastics. These materials have been a motivating factor for material scientists, because they provide potential opportunities for improving the standard of living (Nair and Laurencin 2007).

**Table 1.** Potential/Proposed Applications of Some Bacterial Cellulose-based

 "Green" Composite Materials

| BC-based<br>Materials             | Methodology                               | New/improved<br>functionalities                      | Potential/Proposed<br>Applications  | References                              |
|-----------------------------------|---|--|---|---|
| BC/Chi/Alg                        | Molding                                   | Physical, mechanical,<br>Biocompatibility            | Wound dressing  | Chang and<br>Chen 2016                  |
| BC-Vaccarin                       | Immersion                                 | Physical, mechanical, and biocompatibility           | Wound dressing  | Qiu <i>et al</i> .<br>2016              |
| BC–xGnP                           | Impregnation                              | Thermal properties<br>and electrical<br>conductivity | Biosensors, tissue<br>engineering   | Kiziltas <i>et</i><br><i>al</i> . 2016  |
| BC-Fe <sub>2</sub> O <sub>3</sub> | Immersion                                 | Magnetic behavior                                    | Magnetic paper,<br>loudspeaker<br>membranes                               | Barud <i>et al.</i><br>2015             |
| BC–HA                             | Immersion                                 | Biocompatibility                                     | Bone tissue<br>regeneration   | Duarte <i>et</i><br><i>al</i> . 2015    |
| P(3HB)- <i>g</i> -BC              | Laccase-assisted grafting                 | Thermo-mechanical strength                           | Bio-plastics,<br>Biomedical   | lqbal <i>et al</i> .<br>2014            |
| AMPS-g-BC                         | Ultraviolet-<br>induced<br>polymerization | Conductivity, effective methanol barrier             | Fuel cells  | Lin <i>et al.</i><br>2013               |
| BC-MMTs                           | Immersion                                 | Antibacterial properties                             | Wound dressing,<br>regeneration<br>materials                              | UI-Islam <i>et</i><br><i>al</i> . 2013  |
| BC/GO                             | Vacuum-assisted self-assembly             | Thermal, mechanical, conducting properties           | Biochemical and<br>electrochemical<br>devices                             | Feng <i>et al.</i><br>2012              |
| BC-PAni                           | Immersion                                 | Electrical conductivity                              | Flexible electrodes,<br>flexible display<br>devices, bio-<br>sensors etc. | Shi <i>et al.</i><br>2012               |
| BC-MMT                            | Impregnation                              | Physical and mechanical properties                   | Biomedical  | UI-Islam <i>et</i><br><i>al</i> . 2012b |
| PANI/BC                           | Oxidative polymerization                  | Thermal, mechanical, conductivity                    | Flexible electrodes, display, sensors                                     | Hu <i>et al</i> .<br>2011               |
| BC/Chi                            | Immersion                                 | Physical, mechanical,<br>Biocompatibility            | Wound dressing  | Kim <i>et al.</i><br>2011               |
| ε-PL/BC                           | Immersion                                 | Physical, Antibacterial                              | Packaging   | Zhu <i>et al</i> .<br>2010              |

By controlling the culture medium, several researchers have used oriented fermentation to produce BCs in a particular shape, thickness, and structure. Some examples include BC nanotubes and a honeycomb-like structure (Zhu *et al.* 2010). Polylactide (PLA), also referred to as poly-lactic acid, is primarily used in packaging, film, and fiber applications. Despite its usefulness, there are considerable limitations regarding its potential industrial applications, mainly because of its rate of degradation and mechanical and thermal properties.  $\gamma$ -Methacryloxypropyltrimethoxysilane (MPS) is well known for providing adhesion to inorganic materials when coupled with other substances. For example, a copolymer with MPS-g-PLA served as a compatibilizer for solid surfaces. When bacterial cellulose was treated with the MPS-g-PLA copolymer, the results indicated that this modification provided BC with an increasing hydrophobic nature (Li *et al.* 2010).

Since PLA is used primarily for food packaging, this modification expands the range of applications in this field for bacterial cellulose (Li *et al.* 2010). Moreover, BC may also provide the ideal matrix for metals incorporation (Barud *et al.* 2008). Silver is often incorporated because of its antimicrobial properties, and adding it to BC membranes opens the possibility for the development of antibacterial textiles, medical devices, food packaging, antimicrobial filters, among others.

Barud and coworkers (2008) have reported the preparation of a BC membrane containing silver nano-particles by cultivating BC membranes from *Acetobacter xylinum* cultures and treating them with a 0.01mol/L AgNO<sub>3</sub> solution. The resulting membranes exhibited well-dispersed, spherical silver particles on the surface (Barud *et al.* 2008). Zhu *et al.* (2010) evaluated a sausage casing made of BC embedded with  $\mathcal{E}$ -polylysine, and they found that the casing exhibited bactericidal activities against several Gram-positive and Gram-negative bacteria, thus extending the shelf life of the product. Nguyen *et al.* (2008) produced a BC film containing nisin to investigate its potential as an antimicrobial packaging device. It was tested against *Listeria monocytogenes* on the surface of vacuum-packaged sausages. Films that were produced with a high concentration of nisin (2500 IU /mL) decreased in *L. monocytogenes* count on the packaging after 14 days of storage (Nguyen *et al.* 2008).

Another technique for modifying BC membranes consists of forming nanocomposites by incorporating reinforced particles into the structure of the membrane, in order to grant new properties to the BC membrane. A composite is formed by a matrix (scaffold) and the reinforcement with another substance that imparts new physio-chemical and biological properties to the matrix. For example, an electrically conducting BC has been synthesized by incorporating carbon nanotubes into its porous structure by immersing the BC membrane into an aqueous solution; the nanotubes then infiltrate the membranes' pores and provide it with electrical conductivity (Vitta and Thiruvengadam 2012). Nogi and Yano (2008) developed a BC-acrylic resin composite and demonstrated its capacity to be used as a substrate for flat-panel displays by fabricating an organic LED using the composite.

Bacterial cellulose can be used as a template for hybrid nanocomposites, especially magnetic nanoparticles that provide the BC membrane with the ability to be sensed by an external magnetic field (Barud *et al.* 2015). This type of hybrid is known as a magnetic-BC nanohybrid, and it can be used in several applications, such as filtration or purification, toxic waste remediation, and loudspeaker membranes. Recently, Barud *et al.* (2015) incorporated PEG-Fe<sub>2</sub>O<sub>3</sub> magnetic nanoparticles into BC membranes, and the resulting hybrid presented magnetic behavior as expected. The MFM (magnetic force microscopy) phase images of the BC-Fe<sub>2</sub>O<sub>3</sub> membrane confirmed that the nanoparticles retained their magnetic properties among the BC nanofibers network (Barud *et al.* 2015). Carbon paper has both excellent conductivity and permeability. These characteristics favor its use in fuel cells, or more specifically, in the gas diffusion layer of the polymer electrolyte fuel cell. Miyajima *et al.* (2016) used a BC-based fiber to produce carbon paper. First, metal ions were impregnated in the BC gel, and then it was dried and carbonized to obtain the carbon paper. The final product was confirmed to be electrochemically active (Miyajima *et al.* 2016).

## Paper Industry

Paper is a ubiquitous product that can be used for many applications in our daily lives (Manda et al. 2012). The pulp and paper industry processes large quantities of cellulosic materials every year. With an increasing demand for paper and improvements in the processing technology (Singh et al. 2012), paper can be produced from many different cellulosic materials, including BC/MC. One of the emergent applications of bulk BC/MC is as a strength additive. Bacterial cellulose can impart or improve paper gloss, and it can reduce the grammage of paper and paper-based cardboard products. Apart from routine paper production processes, there has been a revolution in the development of BC-based electronic papers with novel characteristics through different techniques. Recently, Miyajima et al. (2016) developed electrically conductive bacterial cellulose-based carbon paper. Furthermore, they have also proposed this newly developed bacterial cellulosebased carbon paper as a binder-less porous carbon electrode for electrochemical applications following its electrochemical characterization via cyclic voltammetry. In another study, Barud and co-workers (2015) have also used bacterial cellulose as a novel material to develop bio-cellulose-based flexible magnetic paper (Barud et al. 2015). Mautner et al. (2015) demonstrated that bacterial cellulose-based nanopaper was suitable for tight ultrafiltration operations, while Li et al. (2015) developed a low-cost and environmentally friendly paper-based device using bacterial cellulose along with other suitable materials. Earlier, Basta and El-Saied (2009) prepared another type of flame retardant bacterial cellulose-based functional paper. In 2005, Shah and Brown used various strains of Acetobacter for the production of BC. In the same study, it was found that BC exhibited several advantages over synthetic paper, *i.e.*, it was completely pure, had higher dimensional stability, and exhibited higher water retention. Their research sought to improve the conductivity of BC-based membranes so they could be used as substrates for electro-optic effects, to integrate electronic dyes into the structure for color change, and to fabricate a single-pixel device using BC film to represent a full-scale study (Shah and Brown 2005). Yet earlier, Serafica et al. (2002) produced BCs in a rotating disk bioreactor, and added several types of particles to the medium to form new composite materials. Among them, calcium carbonate and talc were both immobilized within the BC membrane and produced a stronger yet suppler material. In addition, scraps of copier paper and newspaper (without any ink removal) were added and it was determined that a composite film, containing up to 90% scrap paper on a daily basis, could be produced (Serafica et al. 2002).

## **Cosmetics Industry**

In recent years, interest in BC/MC has increased steadily because of its enormous potential for many applications in the biomedical, pharmaceutical, and/or cosmeceutical sectors (Hornung *et al.* 2009; Fu *et al.* 2013). A cosmetic is defined as a "product that is applied to the human body for cleansing, beautifying, promoting attractiveness, or altering the appearance without affecting the body structure or functions" (Hasan *et al.* 2012). However, skin allergies and contact dermatitis from exposure to cosmetics are a constant problem. According to a study published in the *Journal of the American Academy of Dermatology*, almost 70% *i.e.*, 661 of 945 patients had at least one positive reaction to skin allergens from personal skincare (Wetter *et al.* 2010). Thus, natural skincare products have been introduced to counteract these issues. It has been reported that bacterial cellulose can

be used in cosmetic formulations to produce stable oil-in-water emulsions without irritating the skin. Because BCs provide a high degree of hydration and can penetrate the skin, they can be added to moisturizing creams. Other applications for BCs are as a component of fingernail polish and artificial nails. The rheological properties of BCs provide stability to suspensions. There are also studies reporting the use of cellulose in powders. Additional patents describe the use of bacterial cellulose for dissolving cosmetic compositions in face masks, using BC produced by *A. xylinum*, and mentions that the BC was able to dissolve powder faster than an acylic hydrogel (Gama *et al.* 2013). Furthermore, work by Procter & Gamble describes a cleansing composition containing a network of BCs that, along with a cationic polymer, produce a cleansing product that provides good lathering and can be easily rinsed off without producing an "undesirable slimy" feel (Gama *et al.* 2013).

There is little information available on the use of BCs in the cosmetic industry. However, the Hainan Guangyu Biotechnology Co. Ltd. (Hainan, China) is one of the few bacterial cellulose producers and is becoming one of the first traders of BC for cosmetic application. Hansan *et al.* (2012) have analyzed the rheological behavior of a facial scrub with added BC. The results indicate that the final product has a similar viscosity as a commercial facial scrub, with the added benefit of having ingredients that do not harm the skin (Hasan *et al.* 2012). Numata *et al.* (2015) studied the possibility of introducing PEO-b-PCL (poly (ethylene oxide)-b-poly caprolactone) nanoparticles in a BC-based gel to encapsulate hydrophobic particles. If successful, the BC gel could release nanoparticles and the encapsulated hydrophobic particles were prepared using solvent evaporation and acetone. Finally, the retinol-loaded PEO-b-PCL particles were analyzed based on their stability and release of encapsulated retinol. Their results indicated that this product has the capacity to release retinol, thus allowing it to be used in the cosmetic field (Numata *et al.* 2015).

# CONCLUDING REMARKS AND FUTURE PROSPECTS

- 1. The microbial polysaccharide, bacterial cellulose (BC), has the potential for many applications in industries, such as food, paper, and cosmetics, and it has the potential to meet various demands/trends of the modern world.
- 2. Although there are noteworthy applications for bacterial cellulose/microbial cellulose or bacterial cellulose-based materials, particularly in the food industry, many of these applications have not been fully explored, especially the use of bacterial cellulose in Nata.
- 3. Bacterial cellulose is a sustainable source material that offers significant opportunities in the area of industrial biotechnology and bio-medical sectors to produce value-added products.
- 4. Recent trends indicate that bacterial cellulose-based novel materials are improving products through the green chemistry route.
- 5. To overcome the current demands for green, value-added products, bacterial cellulose should remain the focus of future research.

## ACKNOWLEDGMENTS

This paper was supported by the Emerging Technologies Research Group and the Environmental Bioprocesses of Tecnologico de Monterrey. The authors would like to thank the Tecnologico de Monterrey, Mexico for providing literature references.

# **REFERENCES CITED**

- Badel, S., Bernardi, T., and Michaud, P. (2011). "New perspectives for *Lactobacilli* exopolysaccharides," *Biotechnology Advances* 29(1), 54-66. DOI: 10.1016/j.biotechadv.2010.08.011
- Bajpai, P. K., Singh, I., and Madaan, J. (2013). "Tribological behavior of natural fiber reinforced PLA composites," *Wear* 297(1-2), 829-840. DOI: 10.1016/j.wear.2012.10.019
- Barud, H. S., Barrios, C., Regiani, T., Marques, R. F. C., Verelst, M., Dexpert-Ghys, J., and Ribeiro, S. J. L. (2008). "Self-supported silver nanoparticles containing bacterial cellulose membranes," *Materials Science and Engineering: C* 28(4), 515-518. DOI: 10.1016/j.msec.2007.05.001
- Barud, H. S., Tercjak, A., Gutierrez, J., Viali, W. R., Nunes, E. S., Ribeiro, S. J. L., Jafellici, M., Nalin M., and Marques, R. F. C. (2015). "Biocellulose-based flexible magnetic paper," *Journal of Applied Physics* 117(17), 17B734. DOI: 10.1063/1.4917261
- Basta, A. H., and El-Saied, H. (2009). "Performance of improved bacterial cellulose application in the production of functional paper," *Journal of Applied Microbiology*, 107(6), 2098-2107. DOI: 10.1111/j.1365-2672.2009.04467.x
- Bertero, M., de la Puente, G., and Sedran, U. (2012). "Fuels from bio-oils: Bio-oil production from different residual sources, characterization and thermal conditioning," *Fuel* 95, 263-271. DOI: 10.1016/j.fuel.2011.08.041
- Chang, W. S., and Chen, H. H. (2016). "Physical properties of bacterial cellulose composites for wound dressings," *Food Hydrocolloids* 53, 75-83. DOI: 10.1016/j.foodhyd.2014.12.009
- Czaja, W., Krystynowicz, A., Bielecki, S., and Brown, R. M. (2006). "Microbial cellulose - The natural power to heal wounds," *Biomaterials* 27(2), 145-151. DOI: 10.1016/j.biomaterials.2005.07.035
- Duarte, E. B., Bruna, S., Andrade, F. K., Brígida, A. I., Borges, M. F., Muniz, C. R., Filho, M. M. S., Morais, J. P. S., Feitosa, J. P. A., and Rosa, M. F. (2015).
  "Production of hydroxyapatite–bacterial cellulose nanocomposites from agroindustrial wastes," *Cellulose* 22, 3177-3187. DOI: 10.1007/s10570-015-0734-8
- Feng, Y., Zhang, X., Shen, Y., Yoshino, K., and Feng, W. (2012). "A mechanically strong, flexible and conductive film based on bacterial cellulose/graphene nanocomposite," *Carbohydrate Polymers* 87, 644-649. DOI: 10.1016/j.carbpol.2011.08.039
- Fowler, P. A., Hughes, J. M., and Elias, R. M. (2006). "Biocomposites: Technology, environmental credentials and market forces," *Journal of the Science of Food & Agriculture* 86(12), 1781-1789. DOI: 10.1002/jsfa.2558

12

- Fu, L., Zhang, J., and Yang, G. (2013). "Present status and applications of bacterial cellulose-based materials for skin tissue repair," *Carbohydrate Polymers* 92(2), 1432-1442. DOI: 10.1016/j.carbpol.2012.10.071
- Gama, M., Gatenholm, P., and Klemm, D., (Eds). (2013). *Bacterial Nanocellulose*, CRC Press, Taylor & Francis Group, Boca Raton, FL.
- Hasan, N., Biak, D. R. A., and Kamarudin, S. (2012). "Application of bacterial cellulose (BC) in natural facial scrub," *Internation Journal on Advanced Science Engineering Information Technology* 2(4), 1-4. DOI: 10.18517/ijaseit.2.4.201
- Hornung, M., Biener, R., and Schmauder, H. P. (2009). "Dynamic modelling of bacterial cellulose formation," *Engineering in Life Sciences* 9(4), 342-347. DOI: 10.1002/elsc.200900038
- Hu, W., Chen, S., Yang, Z., Liu, L., and Wang, H. (2011). "Flexible electrically conductive nanocomposite membrane based on bacterial cellulose and polyaniline," *The Journal of Physical Chemistry B* 115(26), 8453-8457. DOI: 10.1021/jp204422v
- Iguchi, M., Yamanaka, S., and Budhiono, A. (2000). "Bacterial cellulose A masterpiece of nature's arts," *Journal of Materials Science* 35(2), 261-270. DOI: 10.1023/A:1004775229149
- Iqbal, H. M. N. (2015). "Development of bio-composites with novel characteristics through enzymatic grafting," PhD Thesis (Doctoral dissertation), University of Westminster, London, United Kingdom.
- Iqbal, H. M. N., Kyazze, G., and Keshavarz, T. (2013). "Advances in the valorization of lignocellulosic materials by biotechnology: An overview," *BioResources* 8(2), 3157-3176. DOI: 10.15376/biores.8.2.3157-3176
- Iqbal, H. M. N., Kyazze, G., Locke, I. C., Tron, T., and Keshavarz, T. (2015a).
  "Development of bio-composites with novel characteristics: Evaluation of phenolinduced antibacterial, biocompatible and biodegradable behaviours," *Carbohydrate Polymers* 131, 197-207. DOI: 10.1016/j.carbpol.2015.05.046
- Iqbal, H. M. N., Kyazze, G., Tron, T., and Keshavarz, T. (2015b). "Laccase-assisted approach to graft multifunctional materials of interest: Keratin-EC based novel composites and their characterisation," *Macromolecular Materials and Engineering* 300(7), 712-720. DOI: 10.1002/mame.201500003
- Iqbal, H. M. N., Kyazze, G., Locke, I. C., Tron, T., and Keshavarz, T. (2015c). "In situ development of self-defensive antibacterial biomaterials: Phenol-g-keratin-EC based bio-composites with characteristics for biomedical applications," Green Chemistry, 17(7), 3858-3869. DOI: 10.1039/C5GC00715A
- Iqbal, H. M. N., Kyazze, G., Tron, T., and Keshavarz, T. (2014). "Laccase-assisted grafting of poly(3-hydroxybutyrate) onto the bacterial cellulose as backbone polymer: Development and characterization," *Carbohydrate Polymers* 113, 131-137. DOI: 10.1016/j.carbpol.2014.07.003
- Iqbal, H. M. N., Kyazze, G., Tron, T., and Keshavarz, T. (2016). "Laccase from *Aspergillus niger*: A novel tool to graft multifunctional materials of interests and their characterization," *Saudi Journal of Biological Sciences* In-Press. DOI: 10.1016/j.sjbs.2016.01.027

- Jonas, R., and Farah L. F. (1998). "Production and application of microbial cellulose," *Polymer Degradation and Stability* 59(1-3), 101-106. DOI: 10.1016/S0141-3910(97)00197-3
- Jozala, A. F., de Lencastre-Novaes, L. C., Lopes, A. M., de Carvalho Santos-Ebinuma, V., Mazzola, P. G., Pessoa-Jr, A., Grotto, D., Gerenutti, M., and Chaud, M. V. (2016). "Bacterial nanocellulose production and application: a 10-year overview," *Applied Microbiology and Biotechnology* 100(5), 2063-2072. DOI: 10.1007/s00253-015-7243-4
- Kim, J., Cai, Z., Lee, H. S., Choi, G. S., Lee, D. H., and Jo, C. (2011). "Preparation and characterization of a bacterial cellulose/chitosan composite for potential biomedical application," *Journal of Polymer Research* 18(4), 739-744. DOI: 10.1007/s10965-010-9470-9
- Kiziltas, E. E., Kiziltas, A., Rhodes, K., Emanetoglu, N. W., Blumentritt, M., and Gardner, D. J. (2016). "Electrically conductive nano graphite-filled bacterial cellulose composites," *Carbohydrate polymers* 136, 1144-1151. DOI: 10.1016/j.carbpol.2015.10.004
- Kumar, P., Barrett, D. M., Delwiche, M. J., and Stroeve, P. (2009). "Methods for pretreament of lignocellulosic biomass for efficient hydrolysis and biofuel production," *Industrial and Engineering Chemistry Research* 48(8), 3713-3729. DOI: 10.1021/ie801542g
- Li, Z., Wang, L., Hua, J., Jia, S., Zhang, J., and Liu, H. (2015). "Production of nano bacterial cellulose from waste water of candied jujube-processing industry using *Acetobacter xylinum*," *Carbohydrate Polymers* 120, 115-119. DOI: 10.1016/j.carbpol.2014.11.061
- Li, Z., Zhou, X., and Pei, C. (2010). "Synthesis and characterization of MPS-g-PLA copolymer and its application in surface modification of bacterial cellulose," *International Journal of Polymer Analysis and Characterization* 15(4), 199-209. DOI: 10.1080/10236661003681222
- Lin, C. W., Liang, S. S., Chen, S. W., and Lai, J. T. (2013). "Sorption and transport properties of 2-acrylamido-2-methyl-1-propanesulfonic acid-grafted bacterial cellulose membranes for fuel cell application," *Journal of Power Sources* 232, 297-305. DOI: 10.1016/j.jpowsour.2013.01.047
- Lin, S.-B., Chen, L.-C., and Chen, H.-H. (2011). "Physical characteristics of surimi and bacterial cellulose composite gel," *Journal of Food Process Engineering* 34(4), 1363-1379. DOI: 10.1111/j.1745-4530.2009.00533.x
- Manda, B. M., Blok, K., and Patel, M. K. (2012). "Innovations in papermaking: An LCA of printing and writing paper from conventional and high yield pulp," *Science of the Total Environment* 439, 307-320. DOI: 10.1016/j.scitotenv.2012.09.022
- Mathew, A. P., Oksman, K., Pierron, D., and Harmand, M. F. (2012). "Fibrous cellulose nanocomposite scaffolds prepared by partial dissolution for potential use as ligament or tendon substitutes," *Carbohydrate Polymers* 87(3), 2291-2298. DOI: 10.1016/j.carbpol.2011.10.063
- Mautner, A., Lee, K-Y., Tammelin, T., Mathew, A. P., Nedoma, A. J., Li, K., and Bismarck, A. (2015). "Cellulose nanopapers as tight aqueous ultra-filtration membranes," *Reactive and Functional Polymers* 86, 209-214. DOI: 10.1016/j.reactfunctpolym.2014.09.014

13

- Miyajima, N., Jinguji, K., Matsumura, T., Matsubara, T., Sakane, H., Akatsu, T., and Tanaike, O. (2016). "A simple synthesis method to produce metal oxide loaded carbon paper using bacterial cellulose gel and characterization of its electrochemical behavior in an aqueous electrolyte," *Journal of Physics and Chemistry of Solids* 91, 122-127. DOI: 10.1016/j.jpcs.2016.01.007
- Nguyen, V. T., Gidley, M. J., and Dykes, G. A. (2008). "Potential of a nisin-containing bacterial cellulose film to inhibit *Listeria monocytogenes* on processed meats," *Food Microbiology* 25(3), 471-478. DOI: 10.1016/j.fm.2008.01.004
- Nogi, M., and Yano, H. (2008). "Transparent nanocomposites based on cellulose produced by bacteria offer potential innovation in the electronics device industry," *Advanced Materials* 20(10), 1849-1852. DOI: 10.1002/adma.200702559
- Nugroho, D. A., and Aji, P. (2015). "Characterization of Nata de Coco produced by fermentation of immobilized *Acetobacter xylinum*," *Agriculture and Agricultural Science Procedia* 3, 278-282. DOI: 10.1016/j.aaspro.2015.01.053
- Numata, Y., Mazzarino, L., and Borsali, R. (2015). "A slow-release system of bacterial cellulose gel and nanoparticles for hydrophobic active ingredients," *International Journal of Pharmaceutics* 486(1-2), 217-225. DOI: 10.1016/j.ijpharm.2015.03.068
- Qiu, Y., Qiu, L., Cui, J., and Wei, Q. (2016). "Bacterial cellulose and bacterial cellulosevaccarin membranes for wound healing," *Materials Science and Engineering: C* 59, 303-309. DOI: 10.1016/j.msec.2015.10.016
- Rajwade, J. M., Paknikar, K. M., and Kumbhar, J. V. (2015). "Applications of bacterial cellulose and its composites in biomedicine," *Applied Microbiology and Biotechnology* 99(6), 2491-2511. DOI: 10.1007/s00253-015-6426-3
- Sánchez, C. (2009). "Lignocellulosic residues: Biodegradation and bioconversion by fungi," *Biotechnology Advances* 27(2), 185-194. DOI: 10.1016/j.biotechadv.2008.11.001
- Serafica, G., Mormino, R., and Bungay, H. (2002). "Inclusion of solid particles in bacterial cellulose," *Applied Microbiology and Biotechnology* 58(6), 756-760. DOI: 10.1007/s00253-002-0978-8
- Shah, J., and Brown, R. M. (2005). "Towards electronic paper displays made from microbial cellulose," *Applied Microbiology and Biotechnology* 66(4), 352-355. DOI: 10.1007/s00253-004-1756-6
- Shah, N., Ul-Islam, M., Khattak, W. A., and Park, J. K. (2013). "Overview of bacterial cellulose composites: A multipurpose advanced material," *Carbohydrate Polymers* 98(2), 1585-1598. DOI: 10.1016/j.carbpol.2013.08.018
- Shi, Z., Zang, S., Jiang, F., Huang, L., Lu, D., Ma, Y., Yang, G. (2012). "In situ nanoassembly of bacterial cellulose–polyaniline composites," RSC Advances 2(3), 1040-1046. DOI: 10.1039/C1RA00719J
- Shi, Z., Zhang, Y., Phillips, G. O., and Yang, G. (2014). "Utilization of bacterial cellulose in food," *Food Hydrocolloids* 35, 539-545. DOI: 10.1016/j.foodhyd.2013.07.012
- Silva, N. C., Miranda, J. S., Bolina, I. C., Silva, W. C., Hirata, D. B., de Castro, H. F., and Mendes, A. A. (2014). "Immobilization of porcine pancreatic lipase on polyhydroxybutyrate particles for the production of ethyl esters from macaw palm oils and pineapple flavor," *Biochemical Engineering Journal* 82, 139-149. DOI: 10.1016/j.bej.2013.11.015

- Singh, P., Sulaiman, O., Hashim, R., Peng, L. C., and Singh, R. P. (2012). "Using biomass residues from oil palm industry as a raw material for pulp and paper industry: Potential benefits and threat to the environment," *Environment, Development and Sustainability* 15(2), 367-383. DOI: 10.1007/s10668-012-9390-4.
- Son, H. J., Heo, M. S., Kim, Y. G., and Lee, S. J. (2001). "Optimization of fermentation conditions for the production of bacterial cellulose by a newly isolated *Acetobacter*," *Biotechnology and Applied Biochemistry* 33(1), 1-5. DOI: 10.1042/BA20000065
- Svensson, A., Nicklasson, E., Harrah, T., Panilaitis, B., Kaplan, D. L., Brittberg, M., and Gatenholm, P. (2005). "Bacterial cellulose as a potential scaffold for tissue engineering of cartilage," *Biomaterials* 26(4), 419-431. DOI: 10.1016/j.biomaterials.2004.02.049
- Ul-Islam, M., Khan, T., and Park, J. K. (2012a). "Water holding and release properties of bacterial cellulose obtained by *in situ* and *ex situ* modification," *Carbohydrate Polymers* 88(2), 596-603. DOI: 10.1016/j.carbpol.2012.01.006
- Ul-Islam, M., Khan, T., and Park, J. K. (2012b). "Nanoreinforced bacterial cellulosemontmorillonite composites for biomedical applications," *Carbohydrate Polymers* 89(4), 1189-1197. DOI: 10.1016/j.carbpol.2012.03.093
- Ul-Islam, M., Khan, T., Khattak, W. A., and Park, J. K. (2013). "Bacterial cellulose-MMTs nanoreinforced composite films: novel wound dressing material with antibacterial properties," *Cellulose* 20(2), 589-596. DOI: 10.1007/s10570-012-9849-3
- Vandamme, E. J., De Baets, S., Vanbaelen, A., Joris, K., and De Wulf, P. (1998).
  "Improved production of bacterial cellulose and its application potential," *Polymer Degradation and Stability* 59(1-3), 93-99. DOI: 10.1016/S0141-3910(97)00185-7
- Vitta, S., and Thiruvengadam, V. (2012). "Multifunctional bacterial cellulose and nanoparticle-embedded composites," *Current Science* 102(10), 1398-1405.
- Wang, Y., and Chen, L. (2011). "Impacts of nanowhisker on formation kinetics and properties of all-cellulose composite gels," *Carbohydrate Polymers* 83(4), 1937-1946. DOI: 10.1016/j.carbpol.2010.10.071
- Wetter, D. A., Yiannias, J. A., Prakash, A. V., Davis, M. D. P., Farmer, S. A., and El-Azhary, R. A. (2010). "Results of patch testing to personal care product allergens in a standard series and a supplemental cosmetic series: An analysis of 945 patients from the Mayo clinic contact dermatitis group, 2000-2007," *Journal of the American Academy of Dermatology* 63(5), 789-798. DOI: 10.1016/j.jaad.2009.11.033
- Yang, H.-S., Kim, H.-J., Son, J., Park, H.-J., Lee, B.-J., and Hwang, T.-S. (2004). "Ricehusk flour filled polypropylene composites: Mechanical and morphological study," *Composite Structures* 63(3-4), 305-312. DOI: 10.1016/S0263-8223(03)00179-X
- Zhu, H., Jia, S., Yang, H., Tang, W., Jia, Y., and Tan, Z. (2010). "Characterization of bacteriostatic sausage casing: A composite of bacterial cellulose embedded with εpolylysine," *Food Science and Biotechnology* 19(6), 1479-1484. DOI: 10.1007/s10068-010-0211-y

Article Submitted: January 27, 2016; Peer review completed: March 18, 2016; Revised version received and accepted: March 31, 2016; Published: April 12, 2016. DOI: 10.15376/biores.11.2.Gallegos